
The Benefits of Carpet Cleaning

Clean linens and dust-free surroundings. While most areas can be easily kept tidy, there is one aspect that requires extra effort—carpet cleaning. Stubborn stains can be challenging to eliminate, but fear not, as there are effective solutions available. Whether you decide to clean the carpet yourself or opt for professional services, here are some valuable tips and tricks to ensure a pristine carpet.



1. Ensure a Firm Fit and Remove Furniture

To prevent potential shrinkage, it is essential to ensure that the carpet is firmly fitted before cleaning. It is also practical to remove furniture beforehand to avoid unnecessary movement during the cleaning process.

2. Protect Furniture and Casters

Covering your furniture and casters before carpet cleaning is a smart move to prevent rust formation and clouding on the equipment. By taking this precaution, you can avoid potential staining.

3. Pretreat Heavily Soiled Areas

For heavily soiled or stained areas, consider using a pre-spotter or a suitable carpet cleaning chemical. Be sure to follow the manufacturer's instructions carefully to achieve the best possible results.

4. Remove Solid Debris and Plastic Residue

Before starting the vacuuming process, it is crucial to remove any solid components or plastic residue from the carpet's surface. Failure to do so may cause damage to both the vacuum cleaner and the carpet cleaning process.

5. Clean Vacuum Components

Regularly remove soil from the vacuum container before starting the cleaning process. Rinse out the container to ensure there is no remaining dirt, preventing any interference with the cleaning process.

6. Prepare the Cleaning Solution

Use the vacuum container to transport a mixture of water and cleaning solution to the machine. Follow the recommended measurements provided by the manufacturer. In case of spills, wipe them up immediately. For significant spills, contact your local domestic cleaning services for assistance.

7. Proper Assembly Instructions

If your vacuum cleaner is divided into three parts, pay attention to the assembly instructions. Ensure the alloy tube aligns with the pacifier inside the end section, optimizing the efficiency of the carpet cleaning process.

8. Treat Small Areas at a Time

To prevent over-wetting and shrinkage, treat one square meter at a time using overlapping cuffs. Adjust the settings and deliver the trigger at the end of each cuff to refill the nozzle with water.

9. Avoid Over-Spraying

Never spray the same area more than twice. After spraying, continue to vacuum the area without compressing the trigger to remove dirt and excess water. Repeat this process until no grimy water is visible. By following these steps, you can effectively clean your carpets without risking over-saturation or damage.

10. Empty and Refill Water Tanks


Remove and empty the soiled water container, thoroughly rinsing it out. Refill the rear clean water tank, which provides both vacuuming and spraying pumps simultaneously.

11. Drain the Equipment

Unplug the vacuum from its power supply and allow the hoses to drain neatly. This ensures proper maintenance and longevity of the equipment. In addition to promoting hygiene, properly draining the equipment increases its lifespan and guarantees that it will stay in good working order for subsequent

uses. You can take care of your cleaning supplies and benefit from their efficient performance in subsequent carpet cleaning projects by following this easy step.


Why choose Professional Carpet Cleaning Services:



- Knowledge and Experience: Skilled technicians with in-depth knowledge and experience
 handling a variety of carpet types are used by professional <u>carpet cleaning services in Pune</u>.
 They are qualified to determine the particular requirements of your carpet and select the best cleaning procedures and products.
- **Modern Tools:** Carpet cleaning businesses use cutting-edge tools and equipment that are made specifically for deep cleaning carpets. These strong machines can thoroughly eliminate allergens, dirt, and difficult stains, revitalizing your carpet and extending its life.
- **Time and Convenience:** Cleaning a carpet can take a while, especially if you need to cover a large area. You can focus on other significant aspects of your life and save time by using professional services. The entire process will be efficiently handled by the carpet cleaning professionals, resulting in a thorough and trouble-free cleaning.
- Customized Cleaning Options: Experienced carpet cleaners are aware that various carpet types call for various cleaning techniques. They can modify their offerings to suit your particular requirements and take care of any worries you might have. They have the know-how to effectively deal with pet stains, odors, and high-traffic areas.
- **Health and Hygiene**: Allergens, dust mites, and other pollutants that have a negative impact on indoor air quality and can cause allergies or respiratory issues can be found in carpets. To

- eliminate these contaminants, professional carpet cleaning services employ specialized techniques, fostering a healthier living environment for you and your family.
- Long-term Cost Savings: Having your carpet cleaned by a professional carpet cleaner on a regular basis can help maintain its quality and appearance while extending its life. Regular cleaning can help you avoid the need for frequent replacement, which will ultimately cost less money.

The Smart Choice



Although there are many DIY carpet cleaning techniques available, because of the chemicals used, they can be time-consuming, exhausting, and even dangerous. To clean your carpets on your own, you must acquire the required tools, investigate cleaning methods, and devote a significant amount of time and energy to the task. Additionally, using cleaning products or equipment incorrectly can produce unsatisfactory results or even harm your carpets.

Instead, take into account the simplicity and effectiveness of expert carpet cleaning services. You can easily make an appointment with a reliable carpet cleaning company with a quick phone call or a few online clicks. These services are equipped with the knowledge, experience, and specialized tools necessary to produce excellent outcomes. They are knowledgeable about the most recent cleaning methods and have access to environmentally friendly products that are safe for your carpets.

Professional carpet cleaning services not only give you peace of mind but also time and energy savings. You can be sure that every step of the cleaning procedure will be handled carefully and precisely by the

experts, resulting in the best results. In addition, the majority of cleaning businesses provide warranties or guarantees, which give you the confidence that the results will satisfy you.

Thanks to advancements in technology, finding reliable carpet cleaning services at a reasonable price has become more accessible. Many companies now have user-friendly websites or mobile apps that allow you to conveniently book their services. You can read reviews, compare prices, and choose the service that best fits your needs and budget.

While DIY carpet cleaning may seem like a cost-effective option, the time, effort, and potential risks involved make professional carpet cleaning services a superior choice. By entrusting your carpets to experienced professional carpet cleaner, you can enjoy a hassle-free cleaning process, exceptional results, and the peace of mind that comes with a job well done. So, sit back, relax, and let the experts take care of your carpets, giving them the thorough cleaning, they deserve.

Final Thoughts: Drying Tips

After the cleaning process of carpet, proper drying is essential to maintain the cleanliness and freshness of your carpets. Here are some helpful tips to ensure optimal drying:

- 1. **Open the Windows:** Leaving your windows open after carpet cleaning allows for better air circulation, aiding in the drying process. Fresh air helps to remove moisture and reduce drying time.
- 2. **Avoid High Heat:** While it may be tempting to crank up the heating to expedite drying, it is important to resist this urge. High heat can cause the carpet fibers to shrink or distort, temperature for gradual and safe drying.
- 3. **Use Fans or Air Circulation:** If possible, place fans strategically around the room to enhance air movement and promote faster drying. You can also use ceiling fans or portable fans to facilitate the drying process.
- 4. **Follow Professional Recommendations:** If you have chosen professional carpet cleaning services, they may provide specific instructions for drying your carpets. It is advisable to follow their recommendations to achieve the best results and prevent any potential issues.

By adhering to these drying tips, you can enjoy clean, fresh carpets without the hassle and risks associated with DIY cleaning methods. Proper drying ensures that your carpets maintain their integrity, appearance, and cleanliness, allowing you to fully appreciate the results of professional carpet cleaning.

Conclusion:

Carpets are the main part of your home outlook. Keeping them clean and hygienic should be your first priority. A number of advantages can be had when using professional carpet cleaning services in Pune. Employing a professional carpet cleaner guarantees, a thorough and effective cleaning process thanks to their knowledge and cutting-edge equipment as well as the time and convenience they offer. In addition, their focus on health and hygiene and tailored solutions helps create a cleaner and healthier living space. Consider the benefits of hiring professional carpet cleaning services whether you have difficult stains to remove or simply want to maintain the aesthetic appeal of your carpets. Give your carpets the attention they need and depend on the professionals to deliver outstanding results.